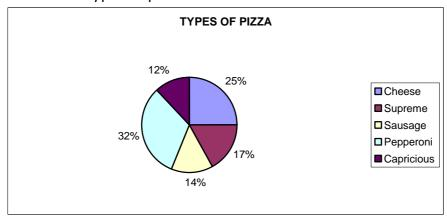
Worksheet Maths 3rd ESO

DATA GRAPHS

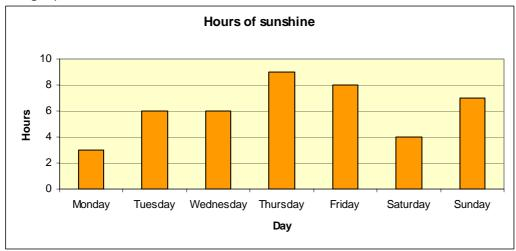
1. Favourite types of pizza



- a) Of the people who took the survey, what pizza topping do most people prefer?
- b) What percentage of people like Supreme pizza the best?
- c) Did more or less than half of the people surveyed like Pepperoni pizza the best?
- d) Did more or less than one-fourth of the people surveyed like Cheese pizza the best?

2. Hours of sunshine

The graph below shows the number of hours of sunshine Sevilla received in a week



- a) Which days had the same hours of sunshine?
- b) Which day had 8 hours of sunshine?
- c) How many hours of sunshine did Monday have?
- d) Calculate the mean hours of sunshine.

3. Transport to the school

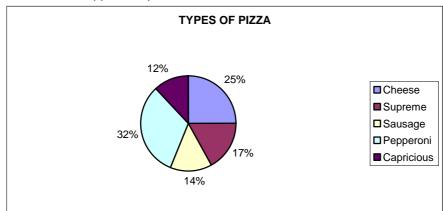
A group of 100 students listed their means of transport to the school:

Means of transport	Bus	Car	Underground	Walk	Bike
Number of students	12	18	20	42	8

Draw a bar chart for this information

Worksheet Maths 3rd ESO

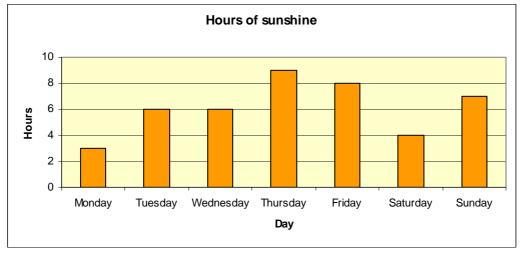
1. Favourite types of pizza



- a) Of the people who took the survey, what pizza topping do most people prefer? Most people prefer Pepperoni pizza.
- b) What percentage of people like Supreme pizza the best? 12%
- c) Did more or less than half of the people surveyed like Pepperoni pizza the best? Less than a half ($32\% = \frac{32}{100}$) like Pepperoni pizza the best.
- d) Did more or less than one-fourth of the people surveyed like Cheese pizza the best? $25\% = \frac{25}{100} = \frac{1}{4}$ Just one-fourth of the people like Cheese pizza the best.

2. Hours of sunshine

The graph below shows the number of hours of sunshine Sevilla received in a week



- a) Which days had the same hours of sunshine? Tuesday and Wednesday
- b) Which day had 8 hours of sunshine? Friday
- c) How many hours of sunshine did Monday have? It has 3 hours of sunshine
- d) Calculate the mean hours of sunshine. $\frac{3+6+6+9+8+4+7}{7} = 6.14$ hours

Worksheet Maths 3rd ESO

3. Transport to the school

A group of 100 students listed their means of transport to the school:

Means of transport	Bus	Car	Underground	Walk	Bike
Number of students	12	18	20	42	8

Draw a bar chart for this information

